COMPANY PRESENTATION EMBRACE INNOVATION

IRTOP SMART TECH INVESTOR DAY, 14 April 2021

INNOVATEC: TOWARDS A CLEANER FUTURE, TOGETHER.







Global Overview

INNOVATEC STRATEGIC APPROACH



Become a leading operator in the Clean Tech industry



Promote and develop the circular economy and environmental sustainability in the Italian market



Extensive and fully authorised valuable asset base focusing on industrial and commercial clients which exhibits stable and resilient dynamics long-standing market and relationships.



Always ready to seize market opportunities and offer innovative solutions



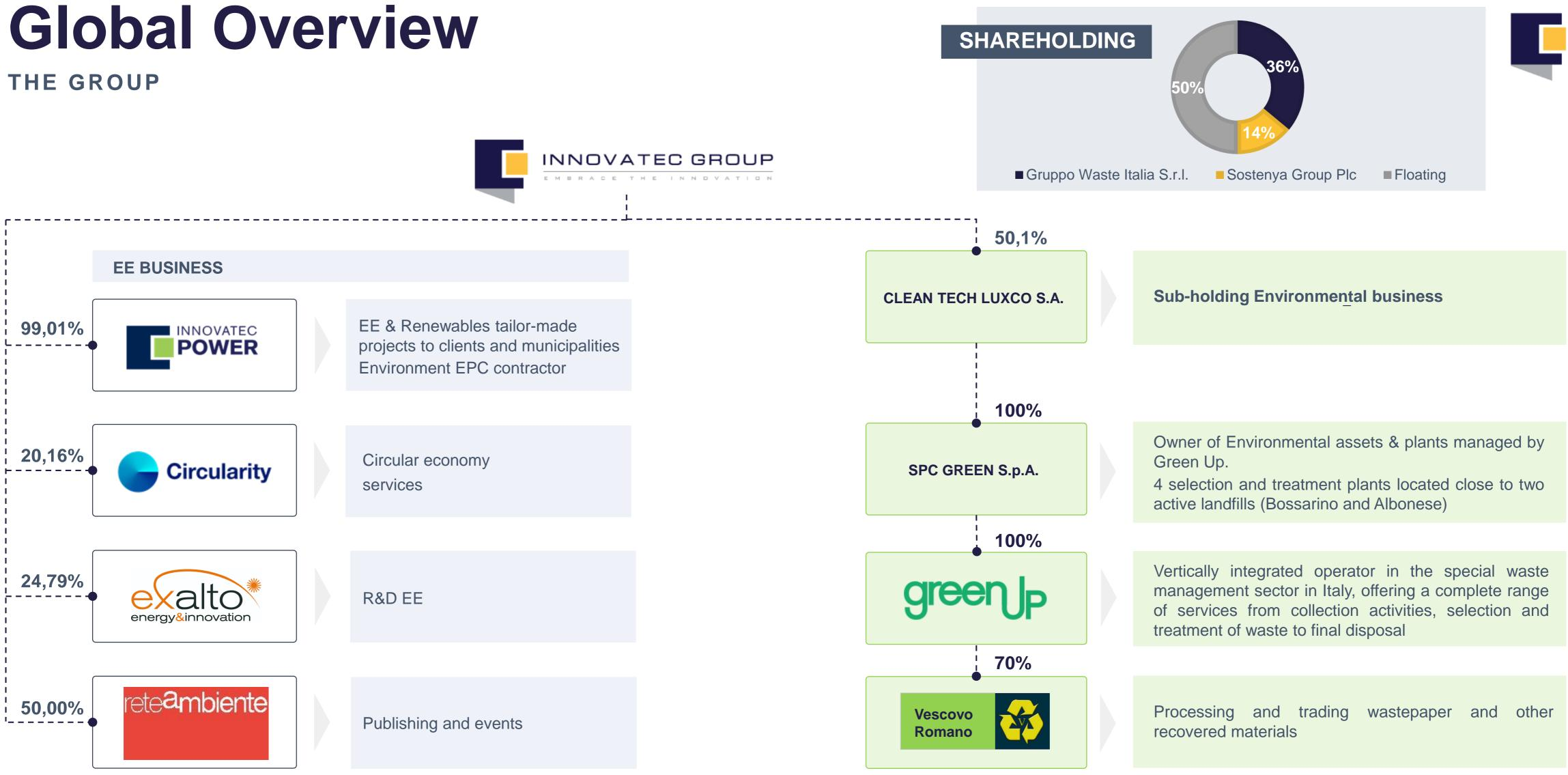
Tailor-made services assisting customers to profitable correct and manage energy production and consumption as well as to obtain correct and effective waste management and reduce the environmental impact with a progressive increase in recovered materials

Open Innovation



Achieve solid and consistent margins over time

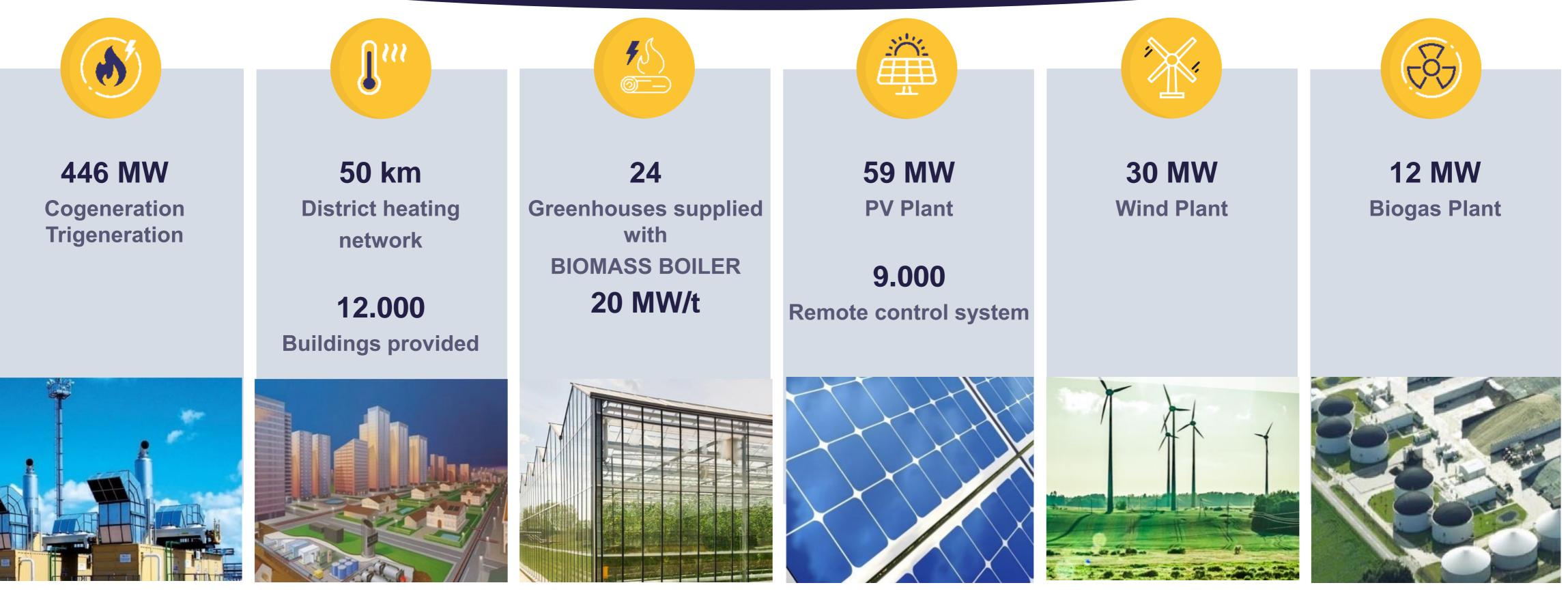




Global Overview

ACHIEVEMENTS


Innovatec main achievements from the IPO todate towards the clean tech industry







Our Sustainability Strategy DEVELOPMENT OF SERVICES








Formulation of an integrated commercial strategy on all clean tech areas



- Assets efficiency to pursue a greater ESG performance
- Portfolio expansion and optimization



Integrated organization of structure and processes





CleanTech industry: PRINCIPLES

In the past, "CleanTech" was considered a synonym for "GreenTech" (the typical technologies of renewable energy), the concepts of CleanTech are actually broader and embrace a wide range of products, services and processes, for a market that aims to:

- provide superior performance at lower costs;
- significantly reduce or eliminate negative ecological impacts;
- improve a productive and responsible use of natural resources.

CleanTech models and concepts are today building blocks, essential in the transition to the Circular Economy and to achieve the 2030 and 2050 goals established by COP21 of Paris and by the European Green Deal and Next Generation programs of the European Union.

CIRCULAR ECONOMY



source: cleantech.org

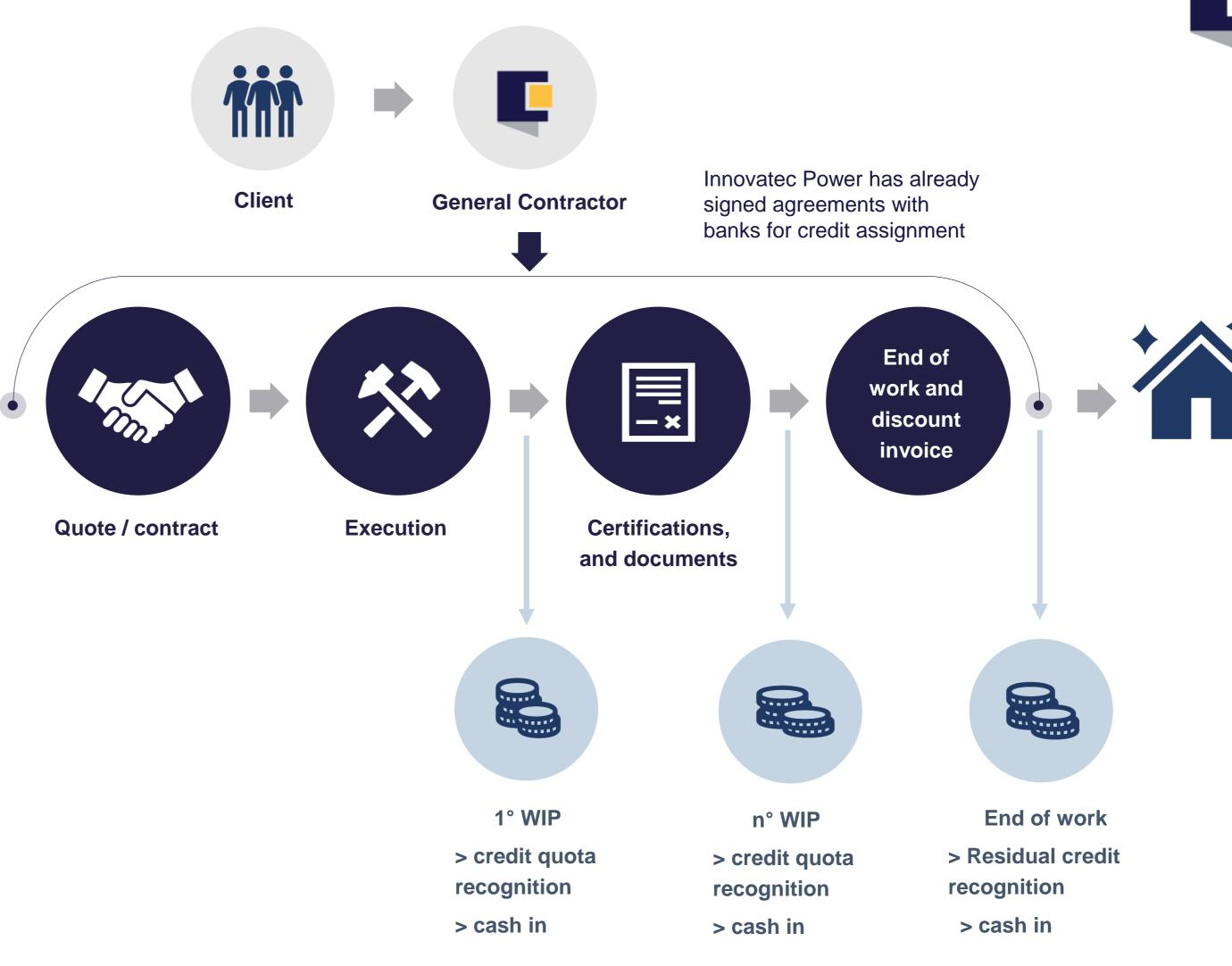


Innovatec Group: EE BUSINESS DIVISION OVERVIEW

Innovatec Power: Houseverde Project

- House Verde Project (D.L. 34 of 19 May 2020) offering: zero-cost EE building/house renovations or securing with anti-seismic renovations benefitting of the Italian incentives "Superbonus"
- Direct access to Superbonus can prove to be a hard path to follow, both due to the bureaucratic complexity of the numerous parameters and documents to be produced, and to the difficulty in finding companies able to ensure the discount on the invoice or finding financial institution to sale and discount the credit.

Therefore, Innovatec value proposition is to ensure the completion of the entire project, facilitating the execution of technical works assuming the role of General Contractor - with no cost to be beared by the client









VERTICALLY INTEGRATED STRUCTURE WITH PRESENCE AT EVERY STEP OF THE CYCLE ENSURES COST EFFICIENCY AND FLEXIBILITY UNDERPINNED BY COMPLEMENTARY CUSTOMER SERVICE



Innovatec Group:

EFFECTS OF THE ACQUISITION

INNOVATEC	BEFORE	AFTER
OPERATIONS		
Regions of Operations	Italy	Italy
n° Clients	100	2.100
n. sale force (in house and partners)	160	167
n° technical division	18	30
Landfills proprietary/under management	n/a	2 / 1
Sorting & treatment plants	n/a	4
Partners (waste management)	n/a	50
Bio-gas Plants	n/a	4
CAPACITY		
HouseVerde pipeline (€mm)	93	93
HouseVerde definitive contracts	22.3 7	22.3 7
EE pipeline (€mm) PV plants pipeline (€mm)	3	3
Volumes of waste collected (ktons)	n/a	90
Volumes disposal ktons	n/a	241
Landfill capacity m ³	n/a	1.7 m ³
Biogas Capacity mw	n/a	3.4 MW
FINANCIAL METRICS (IN €MM)		
Revenue 2020 proforma	28.4	85.1
EBITDA 2020 proforma	3.0	16.1
Positive NFP proforma 31/12/2020	4.3	10.3



KEY SUCCESS FACTORS

- The combination allows Innovatec to promote and develop circular economy and environmental sustainability in the Italian market
- Access to broader client base
- cross-selling activities in order to increase revenues by creating innovative solutions for clients
- Extensive and fully authorized valuable asset base
- HouseVerde project started in the last quarter of 2020 has already led the company to obtain a backlog of preliminary contracts for approximately € 93mm of which € 22.3mm have already been converted into definitive
- Extensive sorting&treat. facilities and a strategic landfill bank which support a fully integrated service offering across the entire environmental sustainability management cycle
- Greater diversification by income stream
- EBITDA Increasing scale esulting in greater resilience of operations and stronger credit support
- Strong cash generation and positive NFP

the 2020 results were affected by the conclusion of some orders and the slowdown of the B2B orders

Innovatec Group:

Results 2020

Gruppo Innovatec

Euro/000	
DATI DI SINTESI ECONOMICI	202
Ricavi	2
EBITDA	
% EBITDA	
EBIT	
Proventi (oneri) finanziari netti	
Rett. Attività Finanziarie	
Risultato ante imposte	
Imposte di periodo	
Risultato Netto di Gruppo	
DATI DI SINTESI PATRIMONIALI	31-di
Capitale investito netto	
Patrimonio Netto	1

Patrimonio netto di Terzi

PFN/(Indeb. Fin.)

Personale (Puntuale)

The 2020 results were affected by the conclusion of some orders and the slowdown of the B2B orders due to covid

2020	2019	20 vs 19	%
28.394	46.117	(17.722)	(38)
3.031	11.695	(8.664)	(74)
11%	25%	-15%	(58)
2.685	6.054	(3.369)	(56)
(211)	39	(250)	<100
(994)	(430)	(564)	>100
1.480	5.662	(4.182)	(74)
(807)	(577)	(231)	40
673	5.086	(4.413)	(87)
31-dic-20	31-dic-19	20 vs 19	%
8.448	8.953	(505)	(6)
17.185	13.949	3.235	23
1.951	6	1.945	>100
10.687	5.003	5.685	>100
212	22	190	>100

The 2020 Figures

THE EFFECTS OF THE CLEAN TECH GROUP ACQUISITION

Euro/mm

HIGHLIGHTS PRO FORMA	2020			2019				
	Innovatec "old"	Clean Tech group	adjs pro forma	Innovatec Group	Innovatec "old"	Clean Tech group	adjs pro forma	Innovatec Group
Revenues	28,4	69,5	(12,8)	85,1	46,1	69,6	-18,6	97,1
EBITDA	3,0	13,7	(0,6)	16,1	11,7	13,4	-2,6	22,5
% EBITDA	11%	20%	-9%	19%	25%	19%	0%	23%
EBIT	2,7	4,9	(0,8)	6,8	6,1	1,0	(2,1)	4,1
Pre-Tax Net Results	1,5	4,8	(0,0)	6,3	5,7	4,9	(2,3)	8,3
Third Parties Net Results	0,0	(1,5)	0,0	(1,5)	0,0	(1,7)	0,0	(1,7)
Group Net Results	0,7	1,4	0,2	2,3	5,1	1,6	(1,7)	4,9
Net Capital Invested				8,8				10,0
Group Net Worth				17,1				12,0
Third Parties Net Worth				2,0				1,0
Positive NFP				10,3				2,9
Manpower	29	183	(4)	208				

The contribution of the Clean Tech group to consolidated results, as demonstrated by the economic results achieved in the last two years, will be able to stabilize revenues and margins contributed by Innovatec's core business, characterized instead by greater volatility in relation to the incentive policies in force



Investment Opportunity



INNOVATEC GROUP

28 December 2019: 0,45Euro price

28 December 2020: 0,79Euro price

9 April 2021: 0,64Euro price

1-Year Change -15.66%

Average Volume (3m): 1mm

52 wk Range 0.391 - 0.926

Volatily (1y: 60%

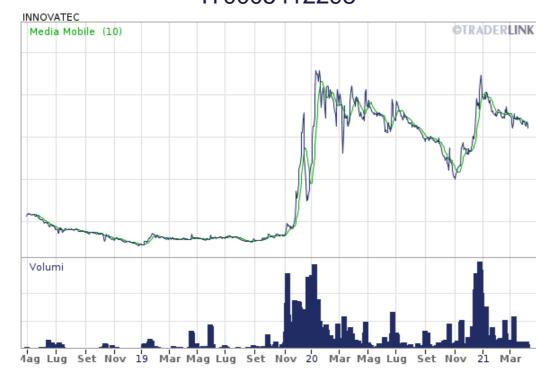
Innovatec S.p.A. IT0005412298

- 0.800

-0.600

-0.400

- 0.200



Data information

- Name: Innovatec S.p.A.
- IT0005412298
- Ticker: INC
- Market Cap: €57.6m
- Shares outstanding: 89.8m
- Net Equity 2020: €17.1m
- Warrant 2018-2021: IT0005333270
- Warr. outstanding: 17.7m
- Website: https://www.innovatec.it

- Innovatec S.p.A. is a leading Energy Efficiency and Renewable group of companies listed on the AIM Italy stock exchange. Having recently acquired 50,1% of Clean Tech Luxco SA, Innovatec aims to become a leading operator in the Clean Tech industry
- Listed on AIM Italia since 2013 and certified ESCO UNI CEI 11352, it counts a portfolio of over 2,000 clients
- With the 110% Superbonus incentives, the Company expects an important boost on energy efficiency business in the retail segment. As of 11 January 2021, the preliminary contracts exceeds € 93 million of which € 22.3 million turned to definitive.
- Pro-forma consolidated results: In FY2020 revenues were € 85 million, EBITDA equal to \in 16 million with a margin of 19% and the Net Result of \in 2.3 million. 2020 Net Equity is equal to € 17 million and the Cash net debt is positive at € 10.3 million, improved vs 2019.
- In a competitive context in which environmental sustainability takes on an ever greater centrality, the Innovatec Group is a reference center in the CleanTech sector, offering a widerange of services in favor of energy efficiency and the environment including recovery, recycling and waste.

