





Elio Catania Chairman



Raffaele Vanni Head of Investor Relations





CLEANTECH INDUSTRY

Any process, product or service that aims at reducing negative environmental impacts through:




Environmental protection activities – recovery, recycling and disposal of materials



Sustainable **use of resources**: water, air and the environment as a whole

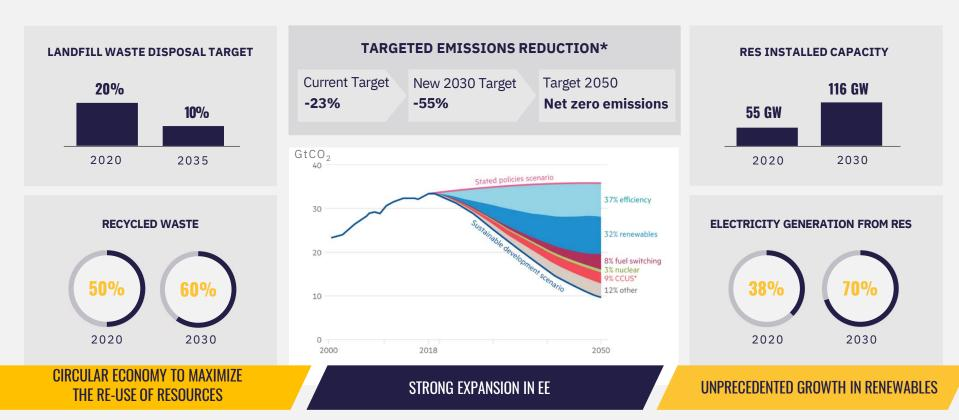


Significant improvements in terms of energy efficiency





FOCUS ON ENERGY TRANSITION



Source: European Commission

*Reduction of GHGs emissions vs 1990 baseline



WE ARE IN AN ATTRACTIVE BUSINESS

EU INVESTMENTS



European Green Deal at least **€1 trillion** of sustainable investments over the next 10 years

ITALIAN GOVERNMENT INVESTMENTS



IT Recovery Plan **€60 billion** for the Italian Green revolution and ecological transition

4 ACCESSIBLE MARKETS FOR INNOVATEC:



SUPERBONUS 110%

Deduction for interventions dedicated to households' insulation and energy saving €14 bn



ENERGY TRANSITION

Funding for innovative projects ("Progetti Faro), promotion of innovative power plants, biomethane, Green Ports €3.5 bn



ENERGY COMMUNITIES

Funding for the development of renewable energies in energy communities €2.2 bn



AGRO-PV

Funding for the development of PV plants in agriculture and farming €2.6 bn

INNOVATEC CAN INTERCEPT RELEVANT FUNDS FOR BUSINESS DEVELOPMENTS





WHO WE ARE

CLEANTECH INDUSTRY INTEGRATION ENVIRONMENT & CIRCULAR ECONOMY EE & RENEWABLES INNOVATION & CONSULTANCY SERVICES POWER INNOVATEC **VENTURE** HOUSE cobat green Jp Circularity Collection Energy efficiency EPC **TRADITIONAL** Selection PV plants B₂B **ENVIRONMENTAL** Recovery of Materials Smart vertical technologies **SERVICES** High level advisory in circular economy HouseVerde ("HV") Disposal B₂C Cleantech corporate venture capital Recycling **Energy communities CIRCULAR ECONOMY** Energy recovery Kyoto fund **SERVICES** PA EPR driven services **Energy communities** We also have an impact in helping other The Italian leading operator We integrate **Energy Efficiency services**







BE A LEADER IN THE **CLEANTECH INDUSTRY TO REWRITE THE FUTURE** FOR NEXT GENERATIONS



A clear strategic path and a serious commitment in our 2022-2024 business plan:



Strong Investment Plan to strengthen and deepen our footprint in circular economy



Leveraging our unique
Asset Base



Investing in **human capital** to fuel the EE business



Ready to surf the industry momentum to seize **opportunities** that open up in the **regulatory context**



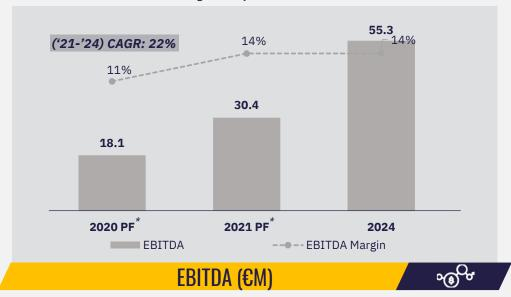
Combining growth and financial discipline

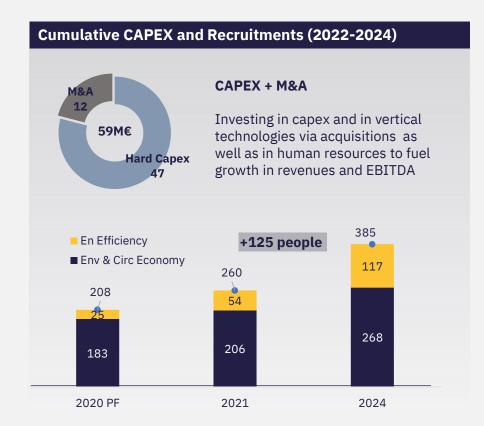


2022-24 BP AT A GLANCE



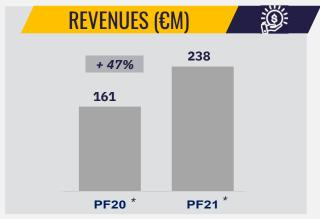
* 2020 and 2021 Revenues and EBITDA including COBAT financial results



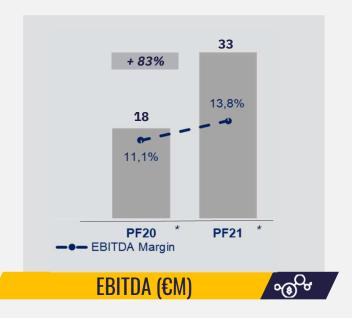


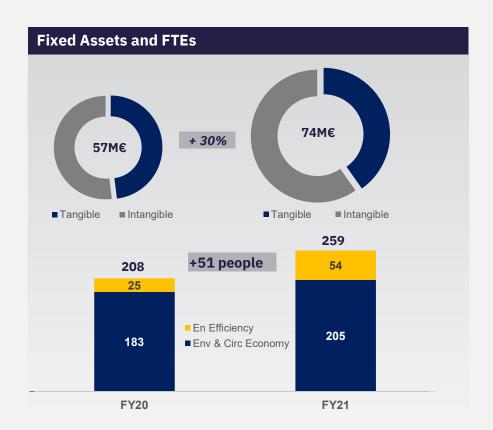


FY21 AT A GLANCE

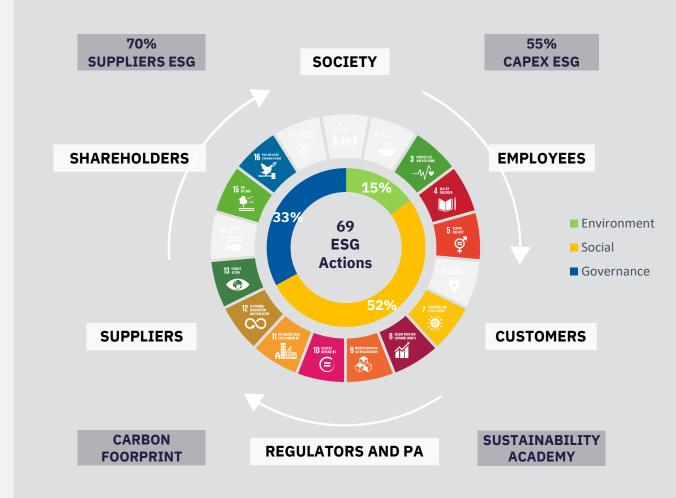


* PF figures include COBAT results





A KEY ENABLER OF SUSTAINABILITY ESG – AT THE CORE OF INNOVATEC'S PURPOSE



SUSTAINABILITY IS AT THE HEART OF INNOVATEC BUSINESS AND FULLY INTEGRATED IN CORPORATE STRATEGY







GUIDELINES FOR EXECUTION

Focus on value creation and medium-term return



CIRCULAR ECONOMY

- Strengthen our asset base
- Broaden our service proposal
- Transfer our know how



INNOVATION

- **Invest** in breakthrough technologies
- Promote technology transfer
- Support innovative start ups



EE & RENEWABLES

- Become a leader in our sector
- Facilitate energy transition
- Become an energy problem solver

INTEGRATION OF COMMERCIAL OFFERING

END-TO-END



ROADMAP TO 2024 LEADERSHIP

MAIN DRIVERS

ENVIRONMEN	T & CIRCULAR ECONOMY	INNOVATION & CONSULTANCY SERVICES	EE & RENEWA	BLES
STRENGTHEN OUR ASSET BASE	 Enhance traditional treatment facilities Expand our customer base Extend landfills' residual life 	Invest in breakthrough technologies	BECOME A LEADER IN OUR SECTOR	 HouseVerde (HV) Market share increase Integrate HV social housing proposal Integrate HV hotel proposal
BROADEN OUR SERVICE PROPOSAL	 Develop recycling facilities Implement consortium management to other waste classes EPR driven services 	+ Promote transition to circular economy +	FACILITATE ENERGY TRANSITION BECOME A	 Create energy communities Develop & build large scale PV plants as EPC contractor
TRANSFER OUR KNOW HOW	 Advanced recovery facilities dedicated to municipal waste 	Support innovative start up	PROBLEM SOLVER TO REDUCE EMISSIONS	Smart vertical technologies

FOCUS ON VALUE CREATION AND MEDIUM-TERM RETURN

ESG DRIVEN

A vertically integrated structure, with a presence at every step of the cycle, which ensures cost efficiency and flexibility, underpinned by complementary customer service

Area of Operations		Italy
Sorting & treatment plants (North Italy)	5	
Bio-gas Plants		5
Landfills proprietary/under management		2/1
PV Plants	2	
Proprietary vehicles		100
Equipments		3,300
Patents (Lithium Batteries recovery)		2
Corporate Clients (Environment services)	around	1,600
Loyalty rate		95%
Douthors (Environmental comissos)		Γ0
Partners (Environmental services)		50
COBAT Collection Hubs		60
	around	
COBAT Collection Hubs	around around	60
COBAT Collection Hubs Clients (Energy Efficiency)		60

KEY FIGURES





OUR ASSET BASE

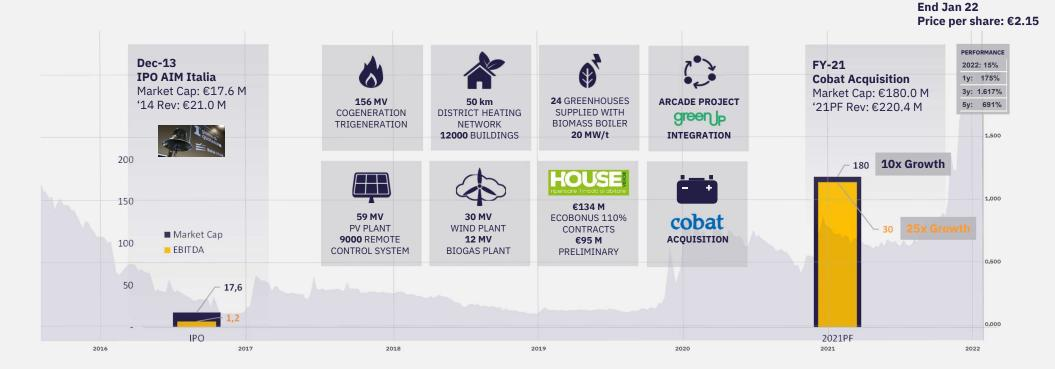
Unmatched presence in Lombardy and Piedmont



Business model based on Innovatec sale force and consolidated partnerships



COMPANY MILESTONES



ALWAYS THERE TO SEIZE THE NEXT OPPORTUNITY

ACHIEVEMENTS



ENVIRONMENT & CIRCULAR ECONOMY

A vertically integrated structure, with a presence at every step of the cycle, which ensures cost efficiency and flexibility, underpinned by complementary customer service

Manufacturing Large scale Retail trade WASTE PRODUCERS Distribution Waste treatment cpys

ACTIVITIES							
COLLECTION / TRANSPORT	SORTING & TREATMENT	DISPOSAL	RECYCLE / RECOVERY				
	circular economy		circular economy				
Collection and transportation of waste from producers via own fleet and third-party collectors	Sorting materials into recoverable and non-recoverable	Permanent disposal of waste	Biogas from landfill				
Transportation to selection & treatment facilities and landfills	Compacting	Recycling	EPR				
	Refuse-derived fuel ("RDF")	Biogas recovery	Valuable Materials recovery from "RAEE"				
	Processing and trading wastepaper and other recovered materials						



CIRCULAR ECONOMY SERVICES

ENVIRONMENT & CIRCULAR ECONOMY BUSINESS DIVISION

BUSINESS

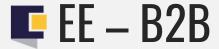


- Zero-cost EE building/house renovations or securing with anti-seismic renovations benefitting from the Italian incentives "Superbonus"
- Innovatec's value proposition is to ensure the completion of the entire project, facilitating the execution of technical works
 assuming the role of General Contractor with no cost to be beared by the client



THE HOUSEVERDE PROPOSAL









"AS IS" ANALYSIS

Energy consumption analysis of companies that use energy fossil fuels and coal



ENERGY EFFICIENCY

Design, installation and management technologies to improve EE to clients



CONTRACTUAL ANALYSIS

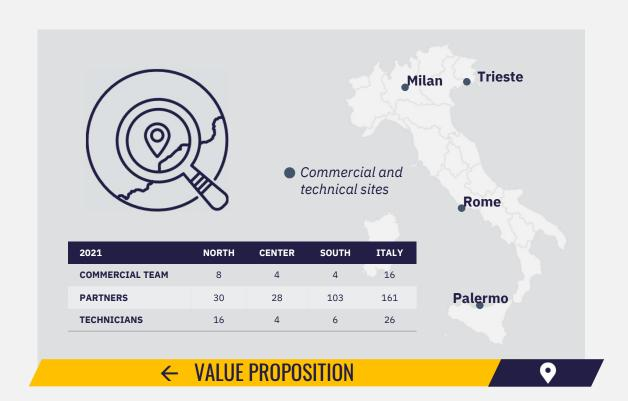
Resource recovery and purchase price reductions



RENEWABLE SOURCES

Improve sustainability and produce energy independently

- Solar thermal
- Wind power
- Biogas / Biomethane





MONITORING CONSUMPTION

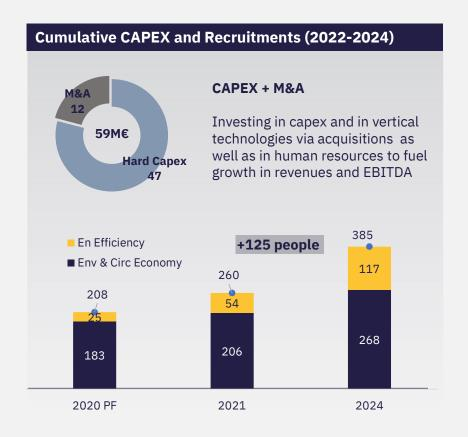
Monitoring and identification of the company's energy profile

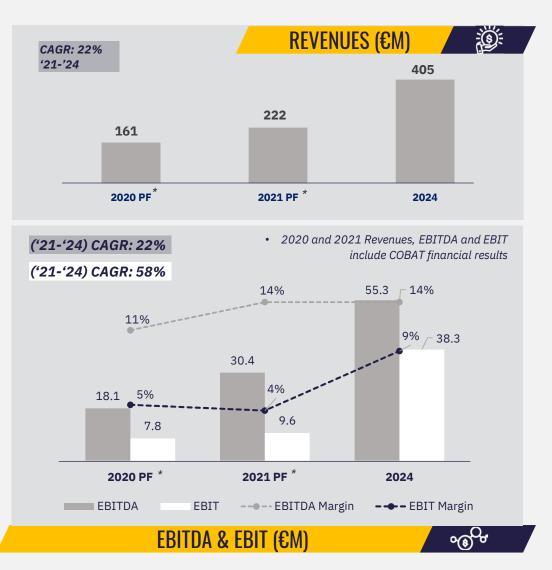
- Energy audit + ISO 5001
- Evaluation of efficiency measures
- Support for access to incentive mechanisms (TEE).





MAIN GROWTH DRIVERS

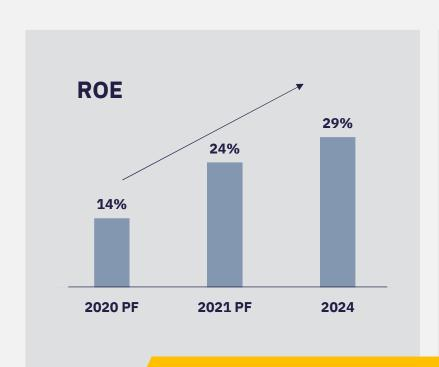


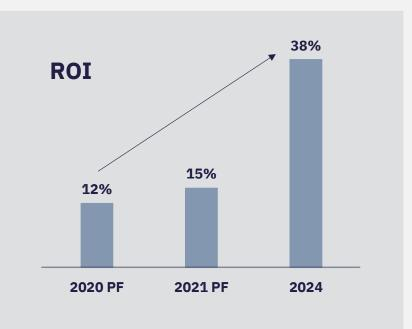






INCREASED VALUE FOR SHAREHOLDERS





29% ROE 38% ROI

The Plan envisages an increasing return for shareholders and on capital invested



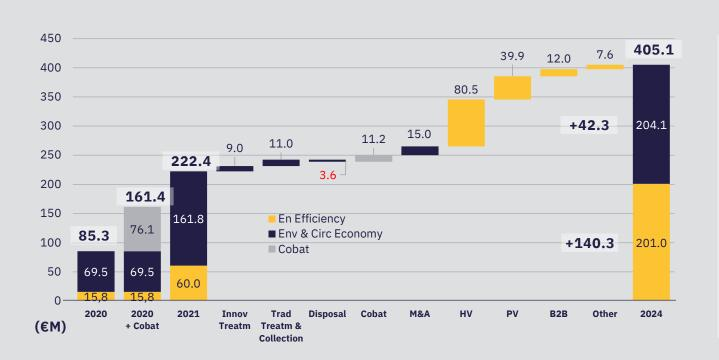
STRONG INCREASE OF ROE AND ROI OVER THE PLAN





DOUBLE-DIGIT GROWTH TARGETS

INCREASED CONTRIBUTION FROM EE AND ADVANCED TREATMENT ACTIVITIES



CAGR 22%

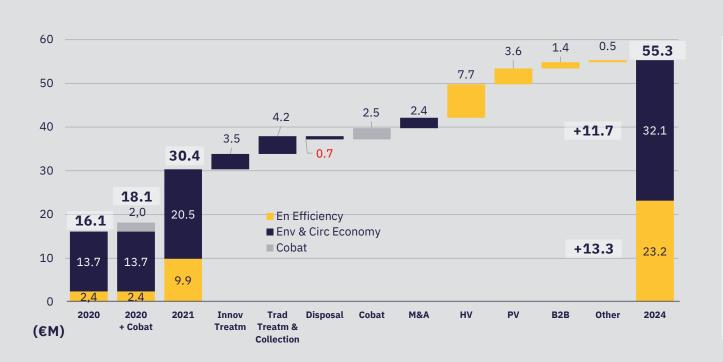
- 14% organic CAGR in collection business through corporate client acquisition
- Expansion in lithium batteries and PV modules recycling
- **Disposal activities**: -3% CAGR, the only activity for which a reduction is foreseen
- Houseverde in 2024 will contribute €135M to revenues (2024 target: 60% social housing)
- Energy communities: €8M revenues in 2024
- 65MWp PV plants construction all over the Plan
- New vertical technologies to reduce emissions €7.6M revenues target 2024
- M&A activity focused on treatment facilities: €15M additional revenues by 2024





DOUBLE-DIGIT GROWTH TARGETS

BALANCED MARGINS EVOLUTION WITH BOTH BUSINESS AREAS CONTRIBUTING EQUALLY TO EBITDA GROWTH



CAGR 22%

- 10% target EBITDA Margin for collection business by the end of the plan through critical mass increase and lead client acquisition
- **COBAT** increase in **margins** thanks to cost efficiencies and cross selling
- Disposal activities: progressively decreasing contribution to environment sector EBITDA
- 8% of environment sector EBITDA foreseen from target acquisitions by 2024, potentially further expandible
- Houseverde expanding its weight, while reducing marginality because of competitive pressure and increase in equipment costs
- EPC activities in PV sector contributing 15% of Energy Efficiency sector EBITDA by 2024





INCREASING OPERATING MARGINS

EBITDA → 13.7%

EBIT → 4.3%





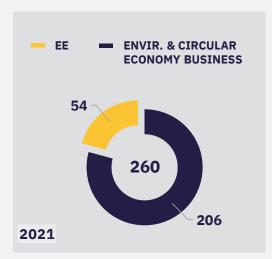




22% EBITDA CAGR 58% EBIT CAGR

- EBITDA margin is flat at 14% all over the Plan
- EBIT margin increases over the Plan due to higher contribution of EE business and a steady transition towards more sustainable businesses such as material recovery and advanced waste treatment

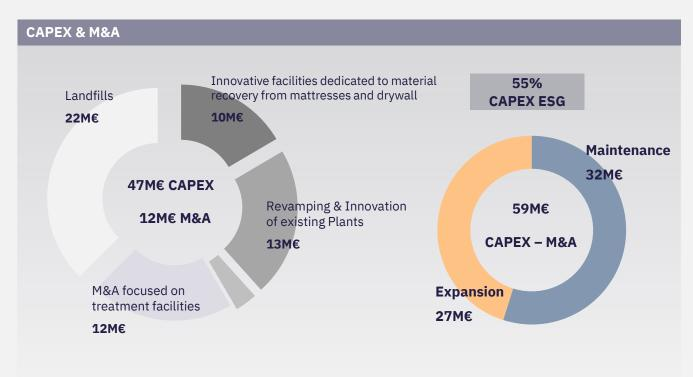
INCREASE OF EBITDA CONVERSION INTO EBIT OVER THE PLAN; EBIT MARGIN PROGRESSIVELY INCREASING TO 10% IN 2024







INVESTMENTS FOR GROWTH



Selective capex and HR increase support organic growth and lead to expansion in new profitable areas.



CASH FLOW

POSITIVE CASH GENERATION

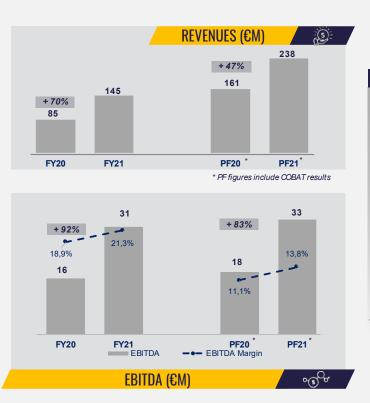


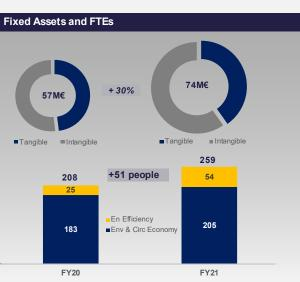
STRONG CASH GENERATION OVER THE PLAN





FY21 AT A GLANCE





FY21 business operations confirmed our ability to execute our growth strategy thanks to speed, cost efficiencies and timely M&As




Energy Efficiency has demonstrated the ability of profiting from national legislation by building a nation wide partnerships' network dedicated to





Environmental core activity, managed by has reinforced its footprint, by increasing revenues and margins thanks to commercial effort and efficiencies, leveraging on existing strategical assets





Strategical M&As (EoY'21 Cobat and BoY'22 SEA) have proven to be a powerful instrument to ramp up operations and profit from economies of scale



Reference **B2B market** has shown high interest for our consultancy services and all-around energy efficiency approach

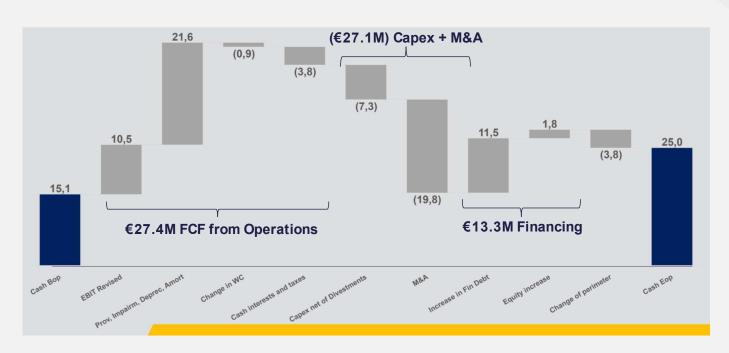
STRONG GROWTH IN ALL ECONOMIC AND FINANCIAL INDICATORS

OUR FY21 RESULTS



CASH FLOW

FY21 CUMULATED CASH FLOW



+€9.9M FCF

Solid cash from Operations
During FY21 Innovatec generated
€27.4M cash from operations,
both BU contributing to the result

A clear growth path
The group invested its cash in
environmental Capex (€7.3M)
and in expansive M&As (Cobat,
CleanTech), which consolidated
today perimeter

Healthy Financing management
In order to collect the resources
needed to continue along the
traced development road, the
Group raised additional debt and
equity for €13.3 M

INCREASED CASH ON HAND AVAILABLE FOR FURTHER M&A AND CAPEX DEPLOYMENT

OUR FY21 RESULTS





THE WAY WE WORK



LEADING TO A NEW MINDSET

OUR PILLARS



NEW GOVERNANCE AND ORGANIZATION

DECENTRALIZATION

Shortening decision-making chain

• New Responsibilities transferred to the Business Units (i.e Business Development, Operational Excellence)

DIGITALIZATION

New ways of working

Digital Planning implementation

STREAMLINING THE ORGANIZATIONAL STRUCTURE

BUs reduction

• Rationalization of the corporate model



COMPETENCES

- Accelerated development paths for critical roles
- Key competences mapping (digital, leadership, etc ..)
- MBO aligned with shareholders' interests

CORPORATE GOVERNANCE

Traditional administration and control system

- · BoD, Statutory Auditors and Shrs' Meeting
- Advisory Board
- Supervisory Board dl 231/2001
- Related Parties Committee
- Sustainability Committee
- Enterprise risk mng. procedures & controls

PROCESS - PEOPLE - TECHNOLOGY - RESOURCES

E-GOVERNANCE





INNOVATEC STOCK



Both the improved **liquidity profile** and the recent **price increase** reflect the stronger market interest in the equity story



New **institutional investors** entered the Company's Shareholder Register in January 2022 via ABB



Innovatec is committed to have at least three analysts that will soon initiate the coverage of the stock



Innovatec aims at **listing its shares on the STAR** segment of **Euronext Milan** over the Plan's period

STOCK DATA – INNOVATEC SF	SHAREHOLDERS DATA		
Listing Market	Euronext Growth Milan	n. Ord. Shares (M)	95.4
ISIN	IT0005412298	Floating	EE0/
BIT	INC	Floating	55%
Price per Share (29 Mar 22)	2.11	Major Shareholder (Colucci Family)	45%
Mobile average 50 days p.p.s.	2.0377		
52 weeks performance	219%	MKT Cap (€M) (@ €2.145 as of 29/3/22)	201.3
Average volumes 10 days	1.14M	MKT Cap Floating	
Average volumes (3m)	2.22M	(€M)	110.7





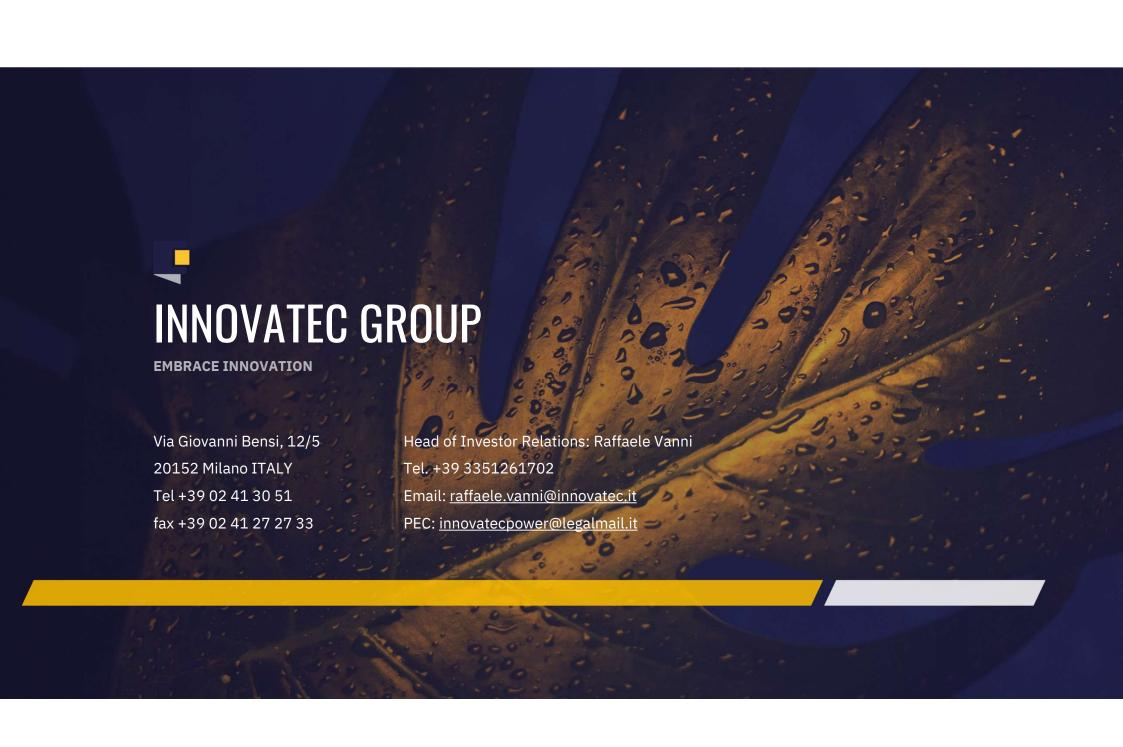
DISCLAIMER

THIS PRESENTATION IS NOT, NOR SHALL BE CONSTRUED AS, AN OFFER, INVITATION OR SOLICITATION OF AN OFFER TO BUY OR SELL SECURITIES. IT IS SOLELY TO BE USED AT AN INVESTOR PRESENTATION AND IS PROVIDED FOR INFORMATION PURPOSES ONLY. THIS DOCUMENT DOES NOT CONTAIN ALL OF THE INFORMATION THAT IS MATERIAL TO AN INVESTOR. BY ATTENDING THE PRESENTATION OR BY READING THE PRESENTATION SLIDES YOU AGREE TO BE BOUND AS FOLLOWS:

This document and its contents are confidential and may not be reproduced, redistributed, published or passed on to any other person, directly or indirectly, in whole or in part, for any purpose. This presentation, prepared by Innovatec S.p.A. (the "Company"), is furnished on a confidential basis only for the use of the intended recipient and only for discussion purposes, may not be amended and supplemented and may not be relied upon for the purposes of entering into any transaction. The information contained herein has been obtained from sources believed to be reliable but the Company does not represent or warrant that it is accurate and complete and such information has not been independently verified. The views reflected herein are those of the Company and are subject to change without notice.

No representation or warrant, express or implied, is made as to the accuracy, completeness or fairness of the presentation and the information contained herein and no reliance should be made on such information. Neither the Company nor any of its representatives shall accept any liability whatsoever (whether in negligence or otherwise) arising in any way from the use of this document or its contents or otherwise arising in connection with this document or any material discussed during the presentation.

This presentation contains forward-looking statements, which include all statements other than statements of historical facts, including, without limitation, any statements preceded, followed by or including the words "target," "believe," "expect," "aim," "intend," "may," "anticipate," "estimate", "would,", "will", "could", "should", "plan", "potential", "predict", "project" or similar expressions or the negative thereof. Such forward-looking statements involve known and unknown risks, uncertainties and other important factors beyond the Company's control that could cause the Company's actual performance or achievements to be materially different from future performance or achievements expressed or implied by such forward-looking statements. Such forward-looking statements are based on numerous assumptions regarding the Company's present and future strategies and the environment which it will operate in the future. These forward-looking statements speak only as of the date of this presentation and no reliance should be made on these statements. The Company expressly disclaims any obligation or undertaking to disseminate any updates or revisions to any forward-looking statements contained herein to reflect any change in its expectations with regard thereto or any change in events, conditions or circumstances on which any of such statements are based.







- In its business plan, Innovatec is allocating over €12 Mln to M&A in the cleantech sector, of which €4 Mln to seeding innovation through startup acquisition via Innovatec Venture
- At least €8 MIn will be dedicated to acquire existing companies in bordering areas both geographically and from a business perspective targeting primarily treatment facilities able to complete the Group's asset base in waste recovery. Those funds could be increased by using part of the excess cash flow to further enhance the Group's critical mass, or through additional indebtedness linked to M&A considering the low D/E ratio
- The aim is not only to implement a **more comprehensive treatment proposal**, but also to **acquire specific competences** in material recovery teaming up with technical partners rather than merely incorporating businesses
- Preferentially, Innovated is targeting to acquire **controlling stakes** in companies in need of a business partner to develop their **industrial plan**, eventually granting an **earn out** in case of positive achievement of the shared objectives
- M&A valuations are made balancing medium term financial return with foreseen Capex essentials to scale up the acquired activities