





Raffaele Vanni Head of Investor Relations



Elio Catania
Chairman



Roberto Maggio



Federico Malgarini

Head of Financial

Planning

TODAY'S SPEAKERS





CLEANTECH INDUSTRY

Any process, product or service that aims at reducing negative environmental impacts through:




Environmental protection activities – recovery, recycling and disposal of materials



Sustainable **use of resources**: water, air and the environment as a whole

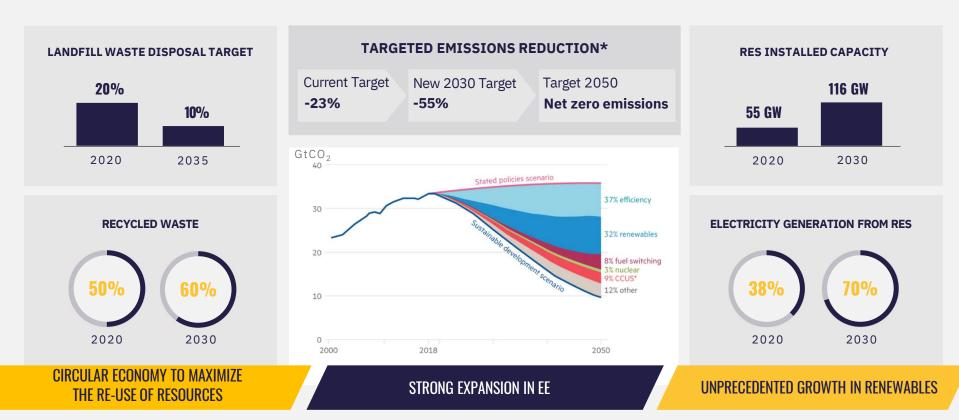


Significant improvements in terms of energy efficiency





FOCUS ON ENERGY TRANSITION



Source: European Commission

*Reduction of GHGs emissions vs 1990 baseline



WE ARE IN AN ATTRACTIVE BUSINESS



4 ACCESSIBLE MARKETS FOR INNOVATEC:



SUPERBONUS 110%

Deduction for interventions dedicated to households' insulation and energy saving €14 bn



ENERGY TRANSITION

Funding for innovative projects ("Progetti Faro), promotion of innovative power plants, biomethane, Green Ports €3.5 bn



ENERGY COMMUNITIES

Funding for the development of renewable energies in energy communities €2.2 bn



AGRO-PV

Funding for the development of PV plants in agriculture and farming €2.6 bn

INNOVATEC CAN INTERCEPT RELEVANT FUNDS FOR BUSINESS DEVELOPMENTS





WHO WE ARE

CLEANTECH INDUSTRY INTEGRATION ENVIRONMENT & CIRCULAR ECONOMY EE & RENEWABLES INNOVATION & CONSULTANCY SERVICES POWER INNOVATEC **VENTURE** HOUSE cobat green Jp Circularity Collection Energy efficiency EPC **TRADITIONAL** Selection PV plants B₂B **ENVIRONMENTAL** Recovery of Materials Smart vertical technologies **SERVICES** High level advisory in circular economy HouseVerde ("HV") Disposal B₂C Cleantech corporate venture capital Recycling **Energy communities CIRCULAR ECONOMY** Energy recovery Kyoto fund **SERVICES** PA EPR driven services **Energy communities** We also have an impact in helping other The Italian leading operator We integrate **Energy Efficiency services**







BE A LEADER IN THE **CLEANTECH INDUSTRY TO REWRITE THE FUTURE** FOR NEXT GENERATIONS



A clear strategic path and a serious commitment in our 2022-2024 business plan:



Strong Investment Plan to strengthen and deepen our footprint in circular economy



Leveraging our unique Asset Base



Investing in **human capital** to fuel the EE business

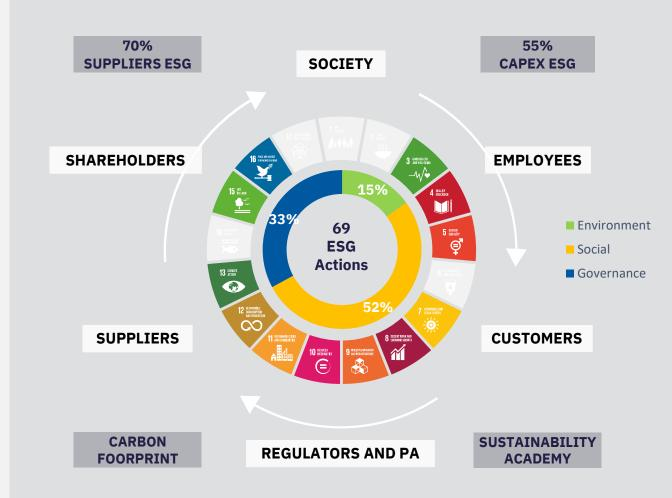


Ready to surf the industry momentum to seize opportunities that open up in the regulatory context



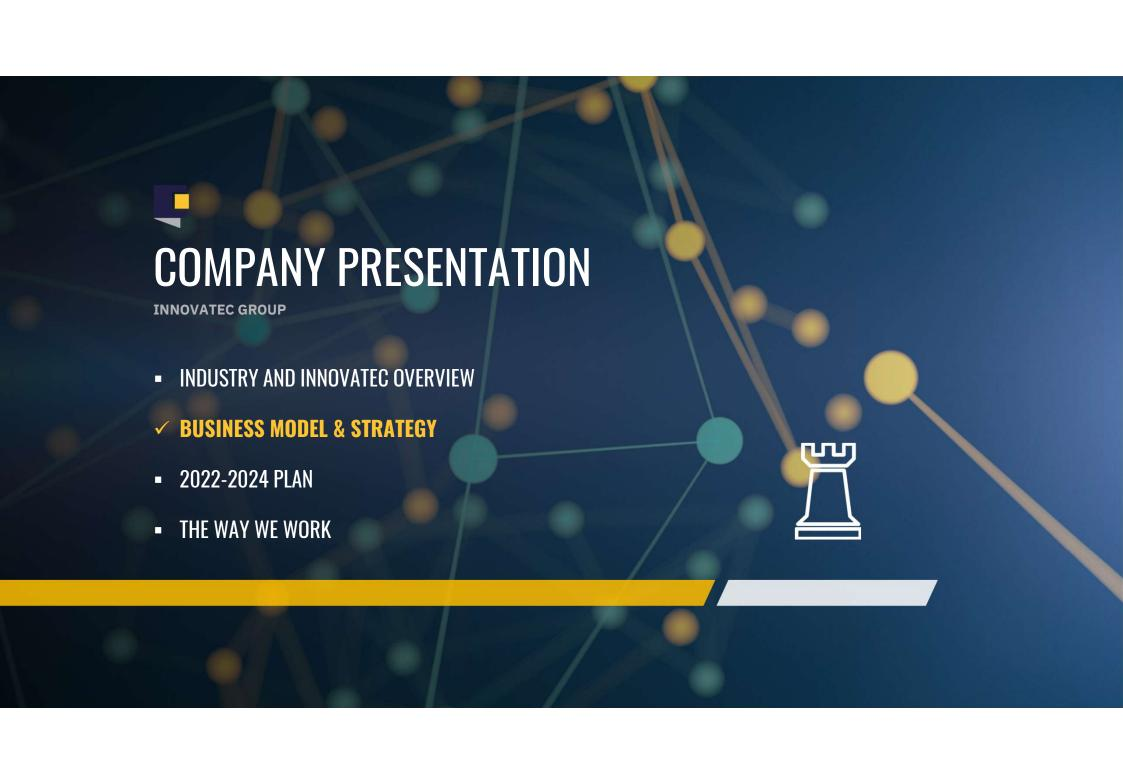
Combining growth and financial discipline





SUSTAINABILITY IS AT THE HEART OF INNOVATEC BUSINESS AND FULLY INTEGRATED IN CORPORATE STRATEGY







GUIDELINES FOR EXECUTION

Focus on value creation and medium-term return



CIRCULAR ECONOMY

- Strengthen our asset base
- Broaden our service proposal
- Transfer our know how



INNOVATION

- **Invest** in breakthrough technologies
- Promote technology transfer
- Support innovative start ups



EE & RENEWABLES

- Become a leader in our sector
- Facilitate energy transition
- Become an energy problem solver

INTEGRATION OF COMMERCIAL OFFERING

END-TO-END



ROADMAP TO 2024 LEADERSHIP

MAIN DRIVERS

ENVIRONMEN	T & CIRCULAR ECONOMY	INNOVATION & CONSULTANCY SERVICES	EE & RENEWA	BLES
STRENGTHEN OUR ASSET BASE	Enhance traditional treatment facilitiesExpand our customer base	Invest in breakthrough	BECOME A LEADER IN OUR SECTOR	 HouseVerde (HV) Market share increase Integrate HV social housing proposal
BROADEN OUR SERVICE PROPOSAL TRANSFER OUR KNOW HOW	 Extend landfills' residual life Develop recycling facilities Implement consortium management to 	technologies + Promote transition to circular economy	FACILITATE ENERGY TRANSITION	 Integrate HV hotel proposal Create energy communities Develop & build large scale PV plants as EPC contractor
	 other waste classes EPR driven services Advanced recovery facilities dedicated to 	+ Support innovative start up	BECOME A PROBLEM SOLVER TO REDUCE	Smart vertical technologies
	municipal waste		EMISSIONS	

FOCUS ON VALUE CREATION AND MEDIUM-TERM RETURN

ESG DRIVEN

A vertically integrated structure, with a presence at every step of the cycle, which ensures cost efficiency and flexibility, underpinned by complementary customer service

Area of Operations		Italy
Sorting & treatment plants (North Italy)		5
Bio-gas Plants		5
Landfills proprietary/under management		2/1
PV Plants		2
Proprietary vehicles	100	
Equipments	3,300	
Patents (Lithium Batteries recovery)		2
Corporate Clients (Environment services)	around	1,600
Loyalty rate	050/	
Loyalty rate		95%
Partners (Environmental services)		50
Partners (Environmental services)	around	50
Partners (Environmental services) COBAT Collection Hubs	around around	50
Partners (Environmental services) COBAT Collection Hubs Clients (Energy Efficiency)		50 60 400

KEY FIGURES





OUR ASSET BASE

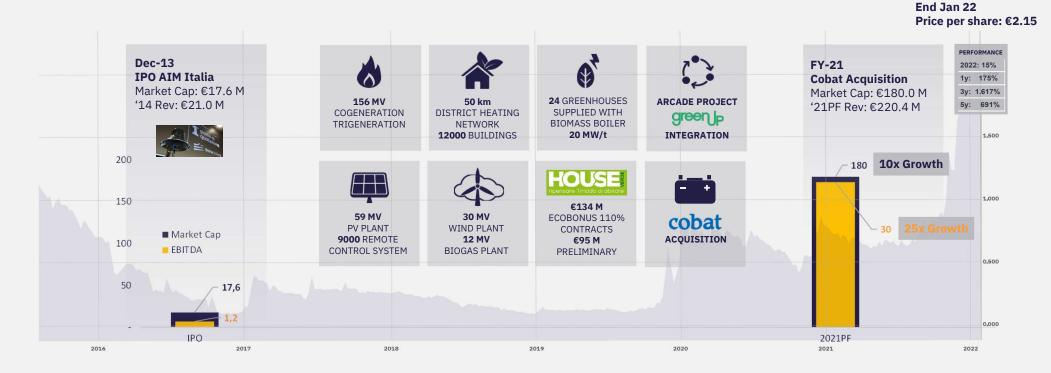
Unmatched presence in Lombardy and Piedmont



Business model based on Innovatec sale force and consolidated partnerships



COMPANY MILESTONES



ALWAYS THERE TO SEIZE THE NEXT OPPORTUNITY

ACHIEVEMENTS



ENVIRONMENT & CIRCULAR ECONOMY

A vertically integrated structure, with a presence at every step of the cycle, which ensures cost efficiency and flexibility, underpinned by complementary customer service

Manufacturing Large scale Retail trade WASTE PRODUCERS Distribution Waste treatment cpys

ACTIVITIES						
COLLECTION / TRANSPORT	SORTING & TREATMENT	DISPOSAL	RECYCLE / RECOVERY			
	circular economy		circular economy			
Collection and transportation of waste from producers via own fleet and third-party collectors	Sorting materials into recoverable and non-recoverable	Permanent disposal of waste	Biogas from landfill			
Transportation to selection & treatment facilities and landfills	Compacting	Recycling	EPR			
	Refuse-derived fuel ("RDF")	Biogas recovery	Valuable Materials recovery from "RAEE"			
	Processing and trading wastepaper and other recovered materials					



ENVIRONMENT & CIRCULAR ECONOMY BUSINESS DIVISION

BUSINESS

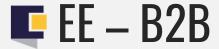


- Zero-cost EE building/house renovations or securing with anti-seismic renovations benefitting from the Italian incentives "Superbonus"
- Innovatec's value proposition is to ensure the completion of the entire project, facilitating the execution of technical works
 assuming the role of General Contractor with no cost to be beared by the client



THE HOUSEVERDE PROPOSAL









"AS IS" ANALYSIS

Energy consumption analysis of companies that use energy fossil fuels and coal



ENERGY EFFICIENCY

Design, installation and management technologies to improve EE to clients



CONTRACTUAL ANALYSIS

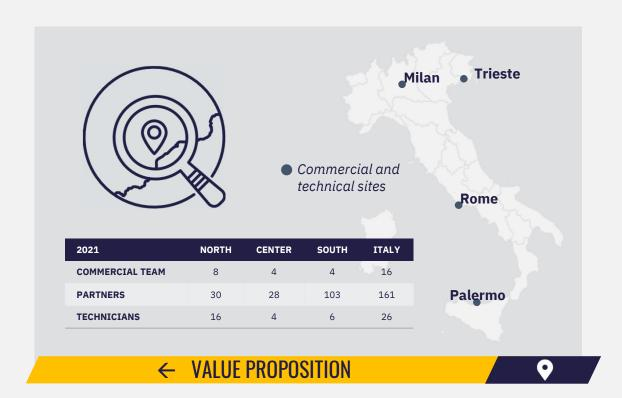
Resource recovery and purchase price reductions



RENEWABLE SOURCES

Improve sustainability and produce energy independently

- Solar thermal
- Wind power
- Biogas / Biomethane





MONITORING CONSUMPTION

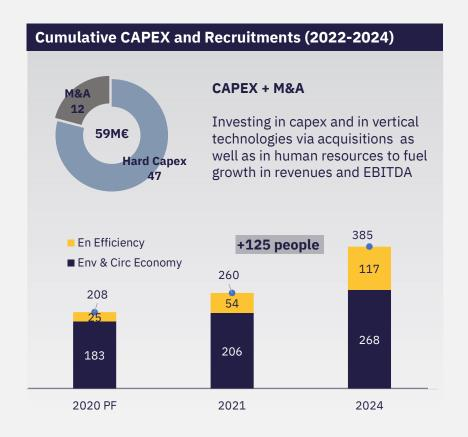
Monitoring and identification of the company's energy profile

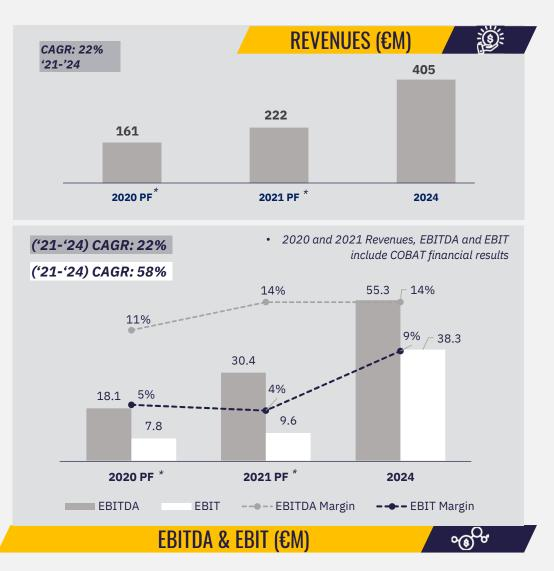
- Energy audit + ISO 5001
- Evaluation of efficiency measures
- Support for access to incentive mechanisms (TEE).





MAIN GROWTH DRIVERS









DOUBLE-DIGIT GROWTH TARGETS

INCREASED CONTRIBUTION FROM EE AND ADVANCED TREATMENT ACTIVITIES



CAGR 22%

- 14% organic CAGR in collection business through corporate client acquisition
- Expansion in lithium batteries and PV modules recycling
- **Disposal activities**: -3% CAGR, the only activity for which a reduction is foreseen
- Houseverde in 2024 will contribute €135M to revenues (2024 target: 60% social housing)
- Energy communities: €8M revenues in 2024
- 65MWp PV plants construction all over the Plan
- New vertical technologies to reduce emissions €7.6M revenues target 2024
- M&A activity focused on treatment facilities: €15M additional revenues by 2024





DOUBLE-DIGIT GROWTH TARGETS

BALANCED MARGINS EVOLUTION WITH BOTH BUSINESS AREAS CONTRIBUTING EQUALLY TO EBITDA GROWTH



CAGR 22%

- 10% target EBITDA Margin for collection business by the end of the plan through critical mass increase and lead client acquisition
- **COBAT** increase in **margins** thanks to cost efficiencies and cross selling
- Disposal activities: progressively decreasing contribution to environment sector EBITDA
- 8% of environment sector EBITDA foreseen from target acquisitions by 2024, potentially further expandible
- Houseverde expanding its weight, while reducing marginality because of competitive pressure and increase in equipment costs
- EPC activities in PV sector contributing 15% of Energy Efficiency sector EBITDA by 2024





INCREASING OPERATING MARGINS

EBITDA → 13.7%







EBIT → 9.5%



22% EBITDA CAGR 58% EBIT CAGR

- EBITDA margin is flat at 14% all over the Plan
- EBIT margin increases over the Plan due to higher contribution of EE business and a steady transition towards more sustainable businesses such as material recovery and advanced waste treatment

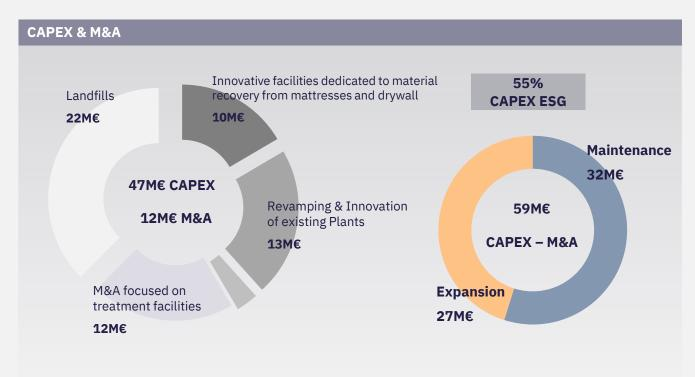
INCREASE OF EBITDA CONVERSION INTO EBIT OVER THE PLAN; EBIT MARGIN PROGRESSIVELY INCREASING TO 10% IN 2024







INVESTMENTS FOR GROWTH

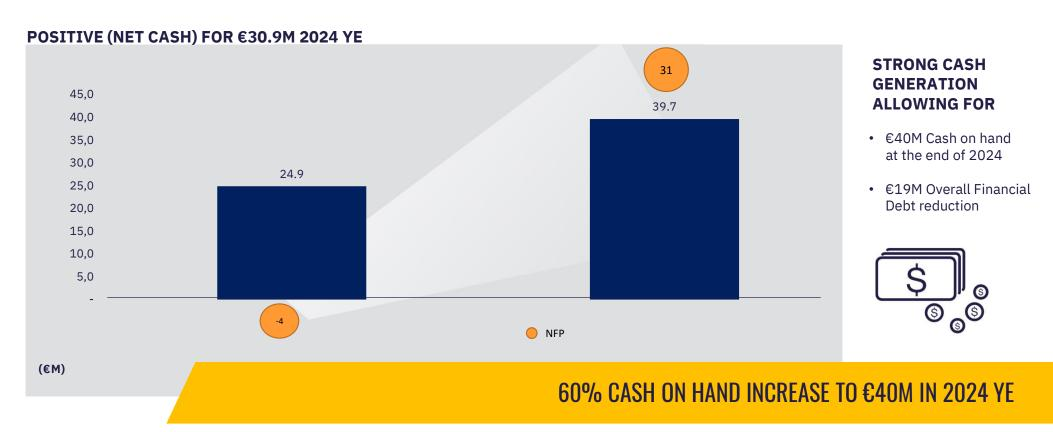


Selective capex and HR increase support organic growth and lead to expansion in new profitable areas.



Ę

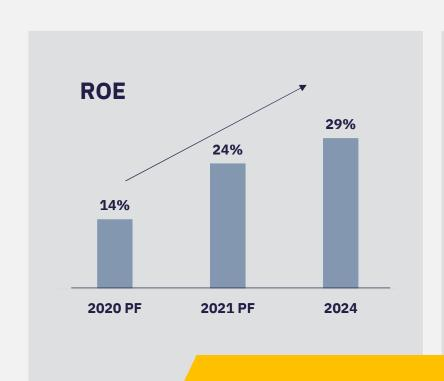
NET FINANCIAL POSITION EVOLUTION

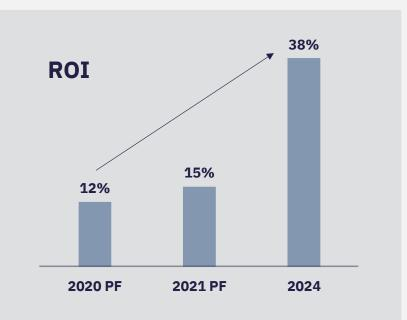






INCREASED VALUE FOR SHAREHOLDERS





29% ROE 38% ROI

The Plan envisages an increasing return for shareholders and on capital invested



STRONG INCREASE OF ROE AND ROI OVER THE PLAN





THE WAY WE WORK



LEADING TO A NEW MINDSET

OUR PILLARS



DECENTRALIZATION

Shortening decision-making chain

• New Responsibilities transferred to the Business Units (i.e Business Development, Operational Excellence)

DIGITALIZATION

New ways of working

Digital Planning implementation

STREAMLINING THE ORGANIZATIONAL STRUCTURE

BUs reduction

• Rationalization of the corporate model



COMPETENCES

- Accelerated development paths for critical roles
- Key competences mapping (digital, leadership, etc ..)
- MBO aligned with shareholders' interests

CORPORATE GOVERNANCE

Traditional administration and control system

- · BoD, Statutory Auditors and Shrs' Meeting
- Advisory Board
- Supervisory Board dl 231/2001
- Related Parties Committee
- Sustainability Committee
- Enterprise risk mng. procedures & controls

PROCESS - PEOPLE - TECHNOLOGY - RESOURCES

E-GOVERNANCE





INNOVATEC STOCK



Both the improved **liquidity profile** and the recent **price increase** reflect the stronger market interest in the equity story



New **institutional investors** entered the Company's Shareholder Register in January 2022 via ABB



Innovatec is committed to have at least three analysts that will soon initiate the coverage of the stock



Innovatec aims at **listing its shares on the STAR** segment of **Euronext Milan** over the Plan's period

STOCK DATA – INNOVATEC SPA				
Listing Market	Euronext Growth Milan			
ISIN	IT0005412298			
BIT	INC			
Price per Share (9 Feb 22)	2.41			
Mobile average 50 days p.p.s.	1.89			
52 weeks performance	193%			
Average volumes 10 days	2.78M			
Average volumes (3m)	2.32M			

SHAREHOLDERS DATA	
n. Ord. Shares (M)	95.4
Floating	55%
Major Shareholder (Colucci Family)	45%
MKT Cap (€M) (@ €2.41 as of 9/2/22)	230
MKT Cap Floating (€M)	126



STOCK & SHAREHOLDERS DATA





DISCLAIMER

THIS PRESENTATION IS NOT, NOR SHALL BE CONSTRUED AS, AN OFFER, INVITATION OR SOLICITATION OF AN OFFER TO BUY OR SELL SECURITIES. IT IS SOLELY TO BE USED AT AN INVESTOR PRESENTATION AND IS PROVIDED FOR INFORMATION PURPOSES ONLY. THIS DOCUMENT DOES NOT CONTAIN ALL OF THE INFORMATION THAT IS MATERIAL TO AN INVESTOR. BY ATTENDING THE PRESENTATION OR BY READING THE PRESENTATION SLIDES YOU AGREE TO BE BOUND AS FOLLOWS:

This document and its contents are confidential and may not be reproduced, redistributed, published or passed on to any other person, directly or indirectly, in whole or in part, for any purpose. This presentation, prepared by Innovatec S.p.A. (the "Company"), is furnished on a confidential basis only for the use of the intended recipient and only for discussion purposes, may not be amended and supplemented and may not be relied upon for the purposes of entering into any transaction. The information contained herein has been obtained from sources believed to be reliable but the Company does not represent or warrant that it is accurate and complete and such information has not been independently verified. The views reflected herein are those of the Company and are subject to change without notice.

No representation or warrant, express or implied, is made as to the accuracy, completeness or fairness of the presentation and the information contained herein and no reliance should be made on such information. Neither the Company nor any of its representatives shall accept any liability whatsoever (whether in negligence or otherwise) arising in any way from the use of this document or its contents or otherwise arising in connection with this document or any material discussed during the presentation.

This presentation contains forward-looking statements, which include all statements other than statements of historical facts, including, without limitation, any statements preceded, followed by or including the words "target," "believe," "expect," "aim," "intend," "may," "anticipate," "estimate", "would,", "will", "could", "should", "plan", "potential", "predict", "project" or similar expressions or the negative thereof. Such forward-looking statements involve known and unknown risks, uncertainties and other important factors beyond the Company's control that could cause the Company's actual performance or achievements to be materially different from future performance or achievements expressed or implied by such forward-looking statements. Such forward-looking statements are based on numerous assumptions regarding the Company's present and future strategies and the environment which it will operate in the future. These forward-looking statements speak only as of the date of this presentation and no reliance should be made on these statements. The Company expressly disclaims any obligation or undertaking to disseminate any updates or revisions to any forward-looking statements contained herein to reflect any change in its expectations with regard thereto or any change in events, conditions or circumstances on which any of such statements are based.

